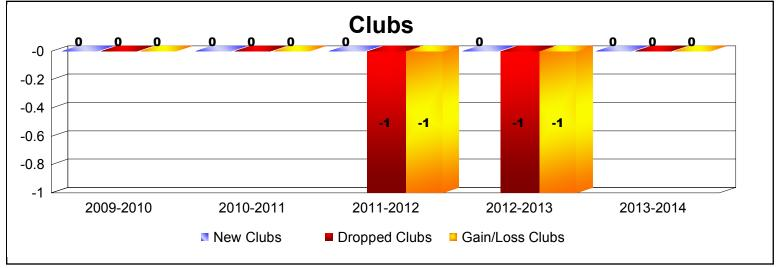
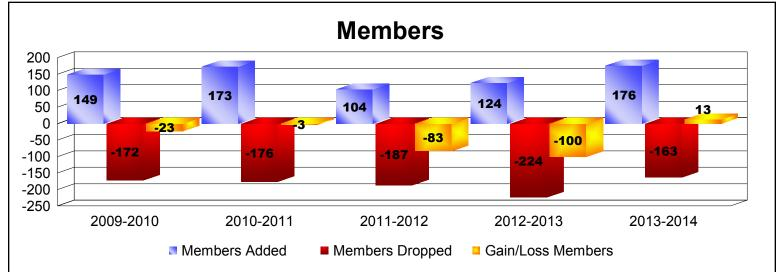
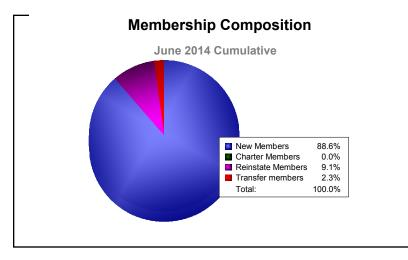
District 25 A

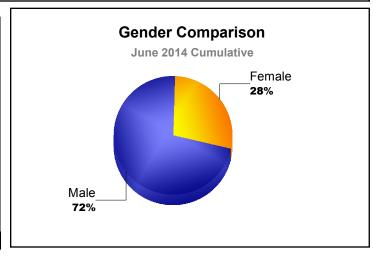
As of June 2014 Cumulative

Year	New Clubs	Dropped Clubs	Gain/ Loss Clubs	New Members	Charter Members	Reinstate Members	Transfer Members	Total Member Added	Total Members Dropped	Gain/ Loss Members
2009-2010	0	0	0	130	0	14	5	149	-172	-23
2010-2011	0	0	0	160	0	11	2	173	-176	-3
2011-2012	0	-1	-1	93	0	8	3	104	-187	-83
2012-2013	0	-1	-1	96	0	27	1	124	-224	-100
2013-2014	0	0	0	156	0	16	4	176	-163	13
Average	0	0	0	127	0	15	3	145	-184	-39









MBR0065 Page 1 of 1 9/2/2014 12:28:48PM